

Daily Derivatives & Market Report

CONTENTS

Page No.	Particulars
2	Market Summary
3	Nifty Futures – Derivatives Snap
4	Bank Nifty Futures – Derivatives Snap
5	Activity in Nifty Options
6	What do Nifty Technical suggest
7	Derivative Analysis
8	Disclaimer

Index Trend Analysis

Pivot(Daily)	Close	S2	S1	Pivot	R1	R2	Daily	Weekly	Monthly
Nifty	10857	10814	10835	10864	10886	10915	Sell	Buy	Buy
Sensex	35739	35616	35678	35778	35839	35939	Sell	Buy	Buy
Nifty Futures	10849	10809	10829	10851	10871	10893	Sell	Buy	Buy
Bank Nifty	26643	26502	26572	26669	26739	26836	Sell	Buy	Buy
CNX IT	14034	13895	13965	14020	14089	14144	Buy	Buy	Buy

Wednesday, June 13, 2018



Market Summary

Domestic Indices	Close	Points	% Chg
SENSEX	35739.2	46.6	0.1
NIFTY	10856.7	13.9	0.1
MIDCAP	16077.5	-73.7	-0.5
SMLCAP	17028.9	-36.6	-0.2
BSEFMC	11279.7	-48.0	-0.4
AUTO	24995.1	-4.5	0.0
POWER	2052.0	-5.4	-0.3
REALTY	2211.8	4.8	0.2
BSE IT	13839.4	176.4	1.3
BANKEX	29894.5	81.1	0.3
OILGAS	14655.5	-1.2	0.0
METAL	13676.3	-52.4	-0.4

Currency Futures	Close	Pre. Pts	% Chg
27-June-18 EUR-INR	79.72	79.73	-0.01
27-June-18 USD-INR	67.74	67.59	0.21
27-June-18 GBP-INR	90.34	90.55	-0.23
27-June-18 JPY-INR	61.34	61.36	-0.03

Advance/ Decline	Adv	Dec	Un Ch.
NSE	852	936	81
BSE	1272	1414	148

FII/DII Capital Mkt*	Buy	Sell	Net
FII	4766	4837	(71)
DII	4093	3606	487

^{*}NOTE: - FII AND DII data figure is provisional

Market Commentary

Paring most of their early gains, Indian equity benchmarks ended the Wednesday's trade with marginal gains as investors digested macroeconomic data and looked ahead to the Fed and ECB meetings for direction. Markets started the session on an optimistic note boosted by good industrial production data for April. India's industrial production grew 4.9 percent in April, as compared with 4.4 percent in March. The factory output index growth rate moderated in March after consistently being above 7 percent between November and February. It expanded 6 percent a year ago. Some support came with markets regulator Sebi's proposal to allow direct listing of Indian companies on overseas bourses and of foreign firms on Indian exchanges, while setting up an expert panel to look into the details. Currently, Indian companies can list their shares through depository receipts abroad, while foreign companies need to go through the Indian Depository Receipt route for listing of equities. Some support also came with a report that the Central Board of Indirect Taxes and Customs (CBIC) has extended the refund fortnight for fast track clearance of pending dues to exporters by two days till June 16.

On the global front, European markets are trading in green ahead of outcome of central bank meetings. The Federal Reserve is expected to raise its benchmark rate by 25 basis points when it ends a two-day policy meeting later in the day. Asian markets ended mostly in red, as investors braced for a Federal Reserve policy decision later in the day and any clues it might give on future rate hikes that could alter the course of global economic growth and corporate earnings.

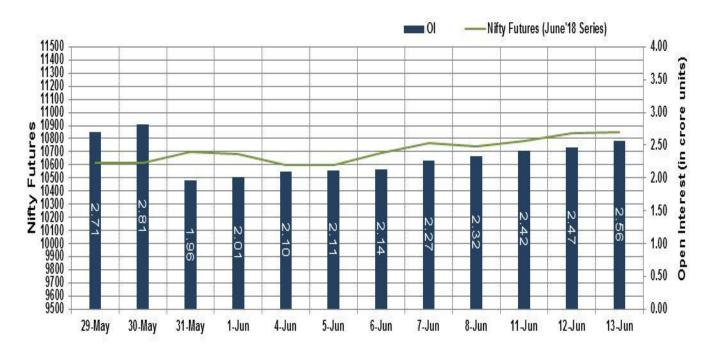
Market Turnover & FII Derivative Data

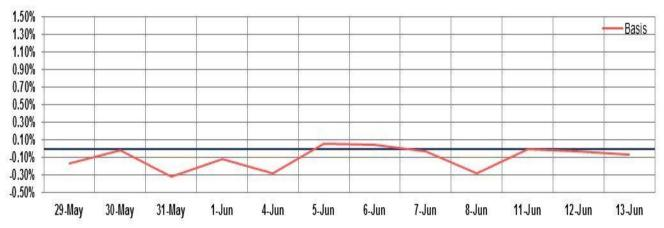
Market TO	Current	Previous	Net%
BSE CASH	3520	2838	24
NSE CASH	29082	27771	5
NSE FO	693001	613695	13

FII Derivatives	Buy	Sell	Net
Ind. Futures	1890	2188	(297)
Ind. Options	55046	55291	(245)
Stk. Futures	10305	10217	88
Stk. Options	7023	7148	(126)



Nifty Futures

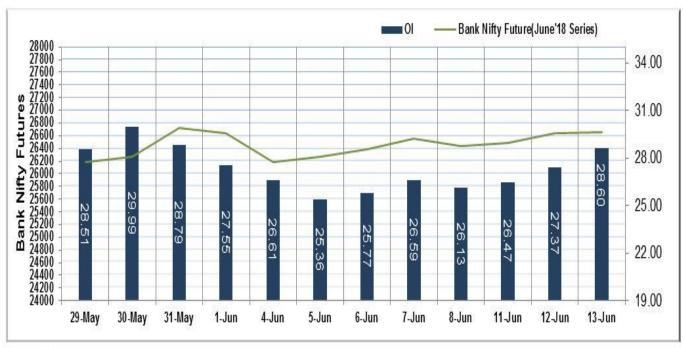


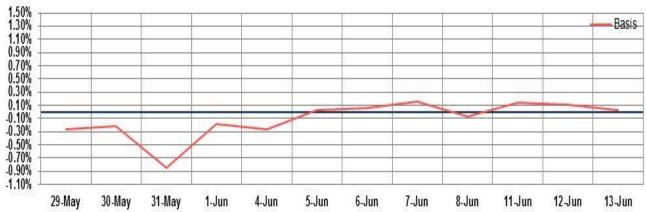


Wednesday, June 13, 2018



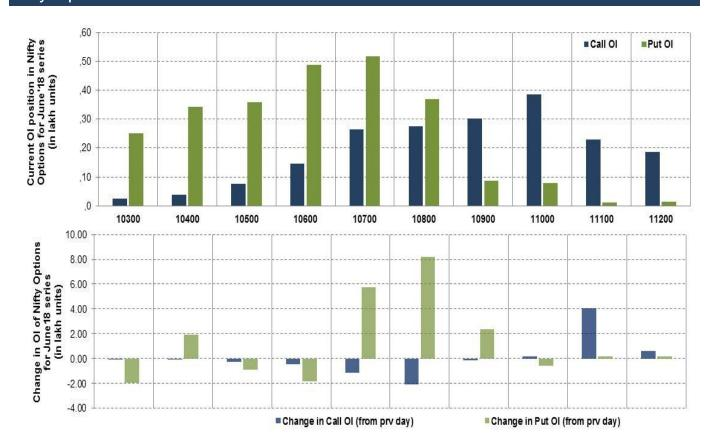
Bank Nifty Futures







Nifty Options



Note – Change in OI of Nifty Options refers to change from previous trading day Source-NSE, SIHL Derivatives Research (Institutional Equities)

- → Among Nifty calls 11,000 SP from the June month expiry was the most active call with an addition of 0.02 million in open interest.
- → Among Nifty puts, 10,700 SP from the June month expiry was the most active put with an addition of 0.57 million open interests.
- → The maximum OI outstanding for Calls was at 11,000 SP (3.83mn) and that for Puts was at 10,700 SP (5.17mn)



Nifty Technical & Indices Levels



Nifty Cash prices have settled at 10856.7 up by 0.13 from the previous close. On the upper side it has resistance of 10900 and 10950 levels, while lower side it has support of 10800 and 10750 levels. Intraday traders should be cautious and take position accordingly.



Fresh Longs ↑ Open Interest ↑ Pr					
Script	Prev. OI	Cur. OI	% Chg. OI	LTP	Price % Chg
DISHTV	47,292,000	67,543,000	42.82	74.00	1.65
KSCL	1,938,000	2,328,000	20.12	564.30	5.86
PAGEIND	58,900	70,475	19.65	25613.00	3.51
RBLBANK	4,019,000	4,721,000	17.47	560.00	2.36
Short-Covering → Open Interest	Price				
Script	Prev. OI	Cur. OI	% Chg. OI	LTP	Price % Chg
GODREJIND	2,026,500	1,990,500	-1.78	611.95	0.22
SRTRANSFIN	3,640,800	3,559,200	-2.24	1507.90	0.03
TV18BRDCST	79,492,000	77,596,500	-2.38	57.90	0.35
BANKINDIA	27,036,000	26,382,000	-2.42	103.20	1.33
Fresh Shorts ↑ Open Interest ↓ P	rice				
Script	Prev. OI	Cur. OI	% Chg. OI	LTP	Price % Chg
ICICIPRULI	4,742,400	6,228,300	31.33	405.75	-3.10
VOLTAS	4,136,000	4,779,000	15.55	527.50	-1.09
IBULHSGFIN	14,599,200	16,870,000	15.55	1218.00	-0.59
GLENMARK	4,468,500	4,918,500	10.07	571.50	-3.21
Long Unwinding → Open Interest	→ Price				
Script	Prev. OI	Cur. OI	% Chg. OI	LTP	Price % Chg
MARICO	5,205,200	5,054,400	-2.90	337.65	-1.76
KPIT	7,006,500	6,772,500	-3.34	277.05	-1.05
TORNTPOWER	2,550,000	2,463,000	-3.41	258.50	-2.56
UBL	1,339,100	1,249,500	-6.69	1283.30	-0.64



Disclaimer:

The Information provided by SMS or in newsletter or in any document has been prepared by Shah Investor's Home Ltd (SIHL). The Information provided by SMS or in newsletter does not constitute an offer or solicitation for the purchase or sale of any financial instrument or as an official confirmation of any transaction. The information contained herein is from publicly available data or other sources believed to be reliable, but we do not represent that it is accurate or complete and it should not be relied on as such. SIHL or any of its affiliates/ group companies shall not be in any way responsible for any loss or damage that may arise to any person from any inadvertent error in the information contained in this report or SMS. This Information provided by SMS, reports or in newsletter is provided for assistance only and is not intended to be and must not alone be taken as the basis for an investment decision. The user assumes the entire risk of any use made of this information. Each recipient of this Information provided by SMS, report or in newsletter should make such investigation as it deems necessary to arrive at an independent evaluation of an investment in the securities of companies referred to in this information provided by SMS, report or in newsletter (including the merits and risks involved), and should consult his own advisors to determine the merits and risks of such investment. The investment discussed or views expressed may not be suitable for all investors. This information is strictly confidential and is being furnished to you solely for your information.

The information should not be reproduced or redistributed or passed on directly or indirectly in any form to any other person or published, copied, in whole or in part, for any purpose. The information provided by report or SMS is not directed or intended for distribution to, or use by, any person or entity who is a citizen or resident of or located in any locality, state, country or other jurisdiction, where such distribution, publication, availability or use would be contrary to law, regulation or which would subject SIHL and affiliates/ group companies to any registration or licensing requirements within such jurisdiction. The distribution of this Information provided by SMS or in newsletter in certain jurisdictions may be restricted by law, and persons in whose possession this Information provided by SMS or in newsletter comes, should inform themselves about and observe, any such restrictions. The information given or Information provided by SMS, report or in newsletter is as of the date of the issue date of report or the date on which SMS provided and there can be no assurance that future results or events will be consistent with this information. This information is subject to change without any prior notice. SIHL reserves the right to make modifications and alterations to this statement as may be required from time to time. However, SIHL is under no obligation to update or keep the information current.

Nevertheless, SIHL is committed to providing independent and transparent recommendation to its client and would be happy to provide any information in response to specific client queries. Neither SIHL nor any of its affiliates, group companies, directors, employees, agents or representatives shall be liable for any damages whether direct, indirect, special or consequential including lost revenue or lost profits that may arise from or in connection with the use of the information. Past performance is not necessarily a guide to future performance. The disclosures of interest statements incorporated in the Information provided by SMS, report or in newsletter are provided solely to enhance the transparency and should not be treated as endorsement of the views expressed in the report. The analyst for this report certifies that all of the views expressed in this report accurately reflect his or her personal views about the subject company or companies and its or their securities, and no part of his or her compensation was, is or will be, directly or indirectly related to specific recommendations or views expressed in this report.

About Us:

Shah Investor's Home Ltd (SIHL) is an ISO 9001:2008 Certified financial Services Company established in 1994 at Ahmadabad, Gujarat. Customer satisfaction is guaranteed through our diversified product portfolio, professional management and customer first attitude. SIHL was the first broking house in Gujarat with membership in National Securities Depository Ltd (NSDL) and was the first broking name providing services in NSE F&O in Ahmedabad. Today, SIHL ranks among the top most players in Gujarat in retail stock broking area with 45 branches, 350 franchisee across India and providing service to more than 1,25,000 clients.